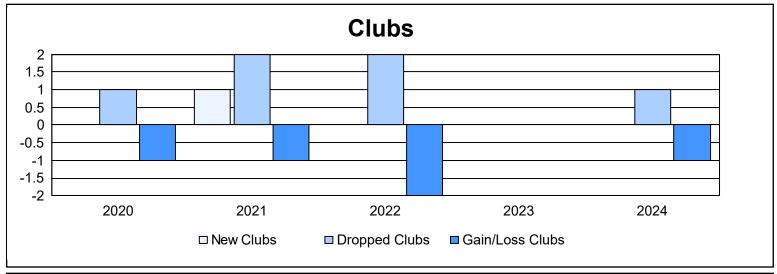
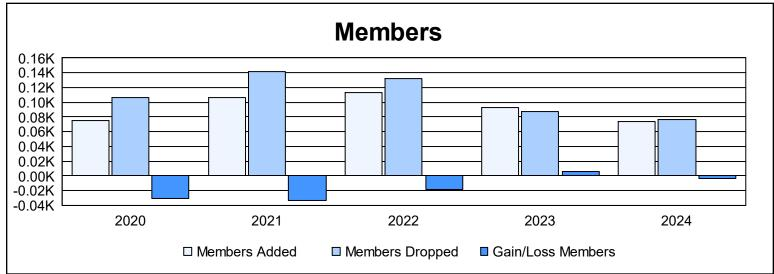
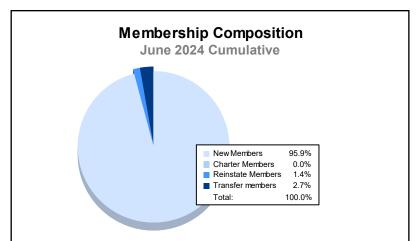
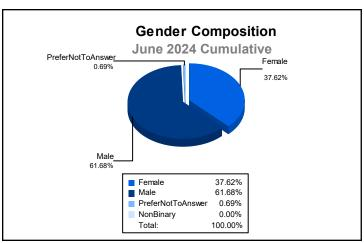
District 14 M As of June 2024 Cumulative

Year	New Clubs	Dropped Clubs	Gain/ Loss Clubs	New Members	Charter Members	Reinstate Members	Transfer Members	Total Member Added	Total Members Dropped	Gain/ Loss Members
2019-2020	0	1	-1	66	1	8	0	75	106	-31
2020-2021	1	2	-1	77	24	1	5	107	141	-34
2021-2022	0	2	-2	93	1	9	10	113	132	-19
2022-2023	0	0	0	92	0	1	0	93	87	6
2023-2024	0	1	-1	71	0	1	2	74	77	-3
Average	0	1	-1	80	5	4	3	92	109	-16









MBR0065 Page 2 of 2 8/14/2024 5:23:25PM